ALL YOU NEED TO KNOW ABOUT THIS COURSE **STATISTICAL ANALYSIS IN EXPERIMENTAL PARTICLE PHYSICS**

(2+a)

Kai-Feng Chen National Taiwan University

WHAT YOU NEED TO KNOW AT THE FIRST PLACE

- We are going to discuss STATISTICAL ANALYSIS, in particular, statistical analysis for <u>experimental particle physics</u>.
- This means that we will cover the following topics in a practical manner:
 - Probability (Frequentist versus Bayesian)
 - Random numbers
 - Parameter estimation (data modelling and fitting)
 - Hypothesis tests and limit calculation ... and particle physics examples!
- Nothing related to your statistical mechanics here!



HOW WILL WE RUN THIS COURSE

- We have 2 hours every week, but I do not want to fill the lecture time with just "lectures", which is definitely not the best way to run this course for sure!
- ► For each topic, we will have an <u>introductory lecture</u> first.
- After the lecture, we will have some (long) exercises which you have to go through them (which requires some coding and tests!).
- At the subsequence lecture hours, we will discuss what you find, including your results and troubles/problems you meet. Please present your work with a short set of slides, as your homework assignment.
- Will run the whole course in this manner: lecture exercise presentations – lecture – exercise – presentations... until all the topics are covered.


Yes, practice is very important, as I always say so!

9

R

TEXTBOOK / REFERENCES

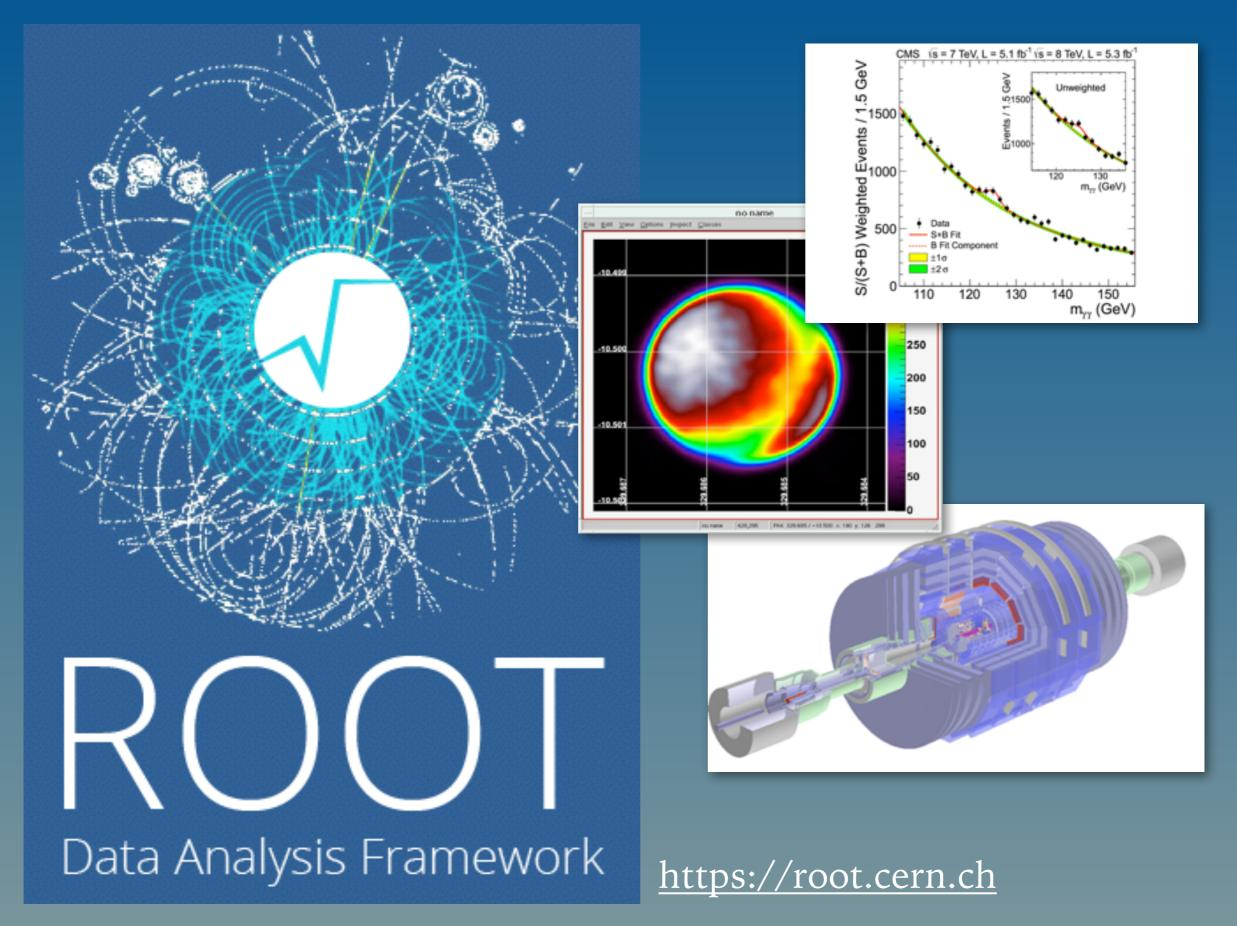
- The materials (slides, examples) will be added to the following web: <u>http://hep1.phys.ntu.edu.tw/~kfjack/lecture/hepstat/</u>
- Some of the materials used in this course is based on the book by Luca Lista "Statistical Methods for Data Analysis in Particle Physics".
- Some of the stuff may also coming from "Statistical Methods in Experimental Physics" by Frederick James.
- You are not required to buy the books, but if you want, you can get one of them and go though them; alternatively you will have to do googling as your ultimate reference.





MINIMUM SKILLS REQUIRED

- In order to follow the exercises in this lecture, you need to know how to use ROOT, and for sure, some C/C++, which is the core language of ROOT. Some of my script might be written in python, but I assume you can digest it without a problem.
- If you never touched C++ before, you are strongly recommended to start immediately with some standard C++ textbook and go though it as soon as you can.
- If you have never tried ROOT before, you'd better to get the software installed, try several tutorials now. For ROOT reference, you can get it from another course given by me last year: <u>http://hep1.phys.ntu.edu.tw/~kfjack/lecture/hepcomp/</u>
- In fact, this course can be treated as a follow up course of the previous one.



GRADING

➤ Yes, still need to talk about grading, unfortunately.

- We will NOT have examines, the grading will be based on your presentations during the whole semester.
- Expected to have 4-5 exercises + 1 final presentation (on a topic of your own choice, has to be related with statistics or data analysis for sure!).
- The details of final presentation will be discussed close to the end of this semester. Just keep in mind you will be asked to prepare for it at some point!



WHENEVER I'M AWAY...

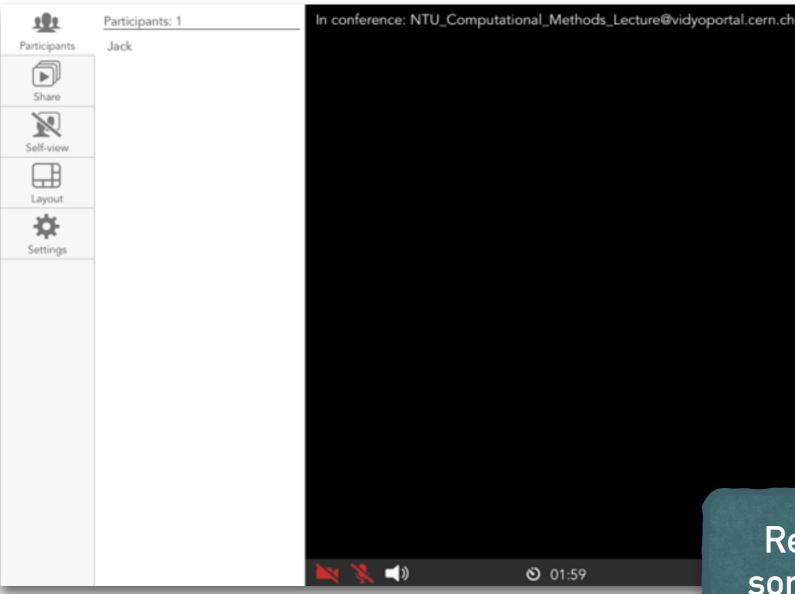
- If I'm away from Taiwan, we will rely on the vidyo service provided by CERN.
- Please try to join this course with the following link (will be used through out the whole semester):

http://vidyoportal.cern.ch/flex.html?roomdirect.html&key=cbKbegqMZ7Mt

You can try it now, and you shall see this (if you accept the web plug-in or have the vidyo desktop installed):

	Vidyo	Please use your full name here, otherwise I do not know who is who (Chinese is also fine!)	
l	Please enter your name before joining the conference.	(Chinese is thise fille.)	
l	Name ← Just type-in yo	\leftarrow Just type-in your name and	
	Join click "Join".		


IF EVERYTHING GOES WELL...



In any case, if you cannot connect, please send a message to me right away! If everything goes well, this is what you shall see. If not, try to use a different network or system.

I strongly recommended all of us please try it now!

Remark: NTU wifi might have some firewall problem. You can either use VPN, or use a different network source.



BEFORE MOVING AHEAD...

- Let's solve all of the issues now! (e.g. course sign-up, just realized you are in a wrong classroom, etc.)
- If you never tried vidyo connection before, I strongly suggest you can try it right away.
- You are recommended to bring your laptop here. From time-to-time I may "throw-out" some testing code for you to try.